



VARSITY THEATRE

Tim Weber | Don Whittles | Blake Weber | Ned Whalen

THE VARSITY THEATRE, located in Seattle's University District, has been operating as a movie theatre since 1940, when it only had one screen. In the 1980s, an expansion added two more screens upstairs for a total of three.

In early 2015, The Varsity Theatre underwent another series of renovations, including the conversion from 35mm film to digital cinema and digital surround sound, and the addition of 3D capabilities (and they never charge their movie-goers an extra surcharge for 3D!).

The whole theatre was improved and an entirely new concessions area was created as well.

Source: Far Away Entertainment


AVAILABLE:

10,169 SF CALL FOR DETAILS













Saltwater Park 104 ECHO LAKE Log Boom Park RICHMOND HIGHLANDS Bothell Forest Park Kenmore Shoreline (522) TERRACE (522) 5 mi Radius Saint Edward State Park HALLER LAKE OLYMPIC HILLS BITTER LAKE PINEHURST LAKE CITY INGLEWOOD-FINN HILL (99) Carkeek Park NO8 mi Radius Matthews Beach Park SOUTH JUANI Juanita Beach Park **CROWN HILL** Solden Gardens Park WEDGWOOD Wave SUNSET HILL Warren G Green Radius Beach Park Magn Par uson BALLARD Kirkland OSS BAY 99 ADAMS WEST WOODLAND (513) enna P Houghton (Discovery Beach Park WALLINGFORD AURELHURST Park Bridle FREMONT University Washing State MAGNOLIA Yarrow Point Washington Magnolia Park Park INTERBAY Arboretum UW Botanic... N ANNE Clyde Hill CAPITOL HILL STEVENS NORTHWEST BELLEVUE Medina Bellevue Madrona Park Seattle (305) Seattle - Bremerton Ferr ism Beach Park 🗘 SEATTLE CHINATOWN-INTERNATIONAL DISTRICT Luther Hamilton 90 Burbank Park Viewpoint _ Park SODO NORTH ADMIRAL Harbor Island Genesee Park Newcas ALKI and Playfield Beach F Mercer Island WEST SEATTLE INDUSTRIAL COLUMBIA CITY FAIRMOUNT **BEACON HILL** PARK HILLMAN CITY Seward Park GEORGETOWN

POPULATION

DEMOGRAPHICS

Mile 1	Mile 3	Mile 5
50,624	269,252	548,049

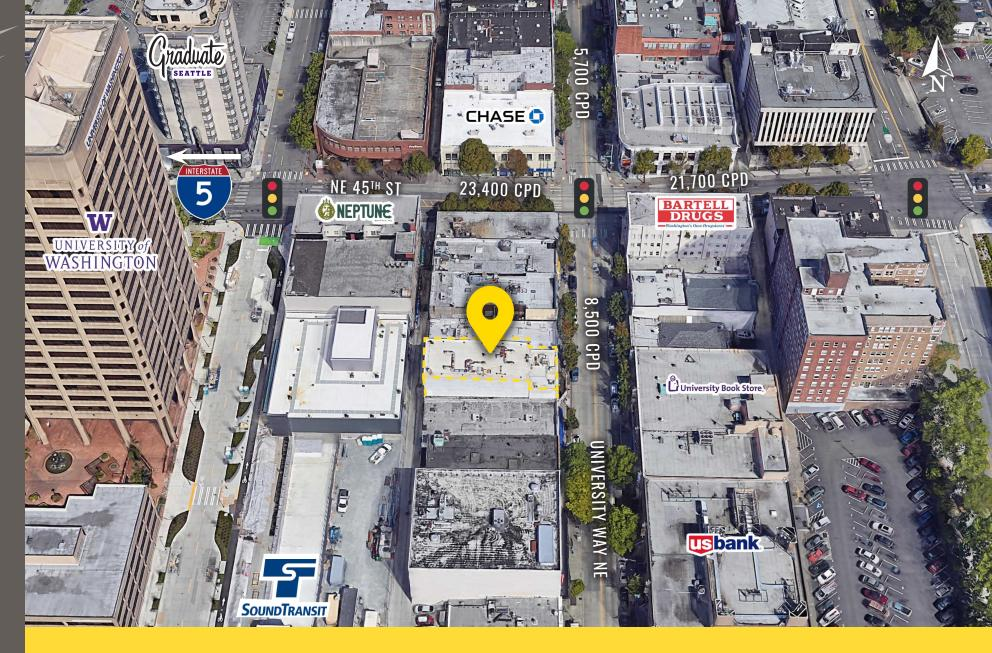
AVERAGE HH INCOME

Mile 1	Mile 3	Mile 5
\$89,073	\$157,414	\$149,102

DAYTIME POPULATION

Mile 1	Mile 3	Mile 5
40,713	198,856	555,898







Located in the heart of University District



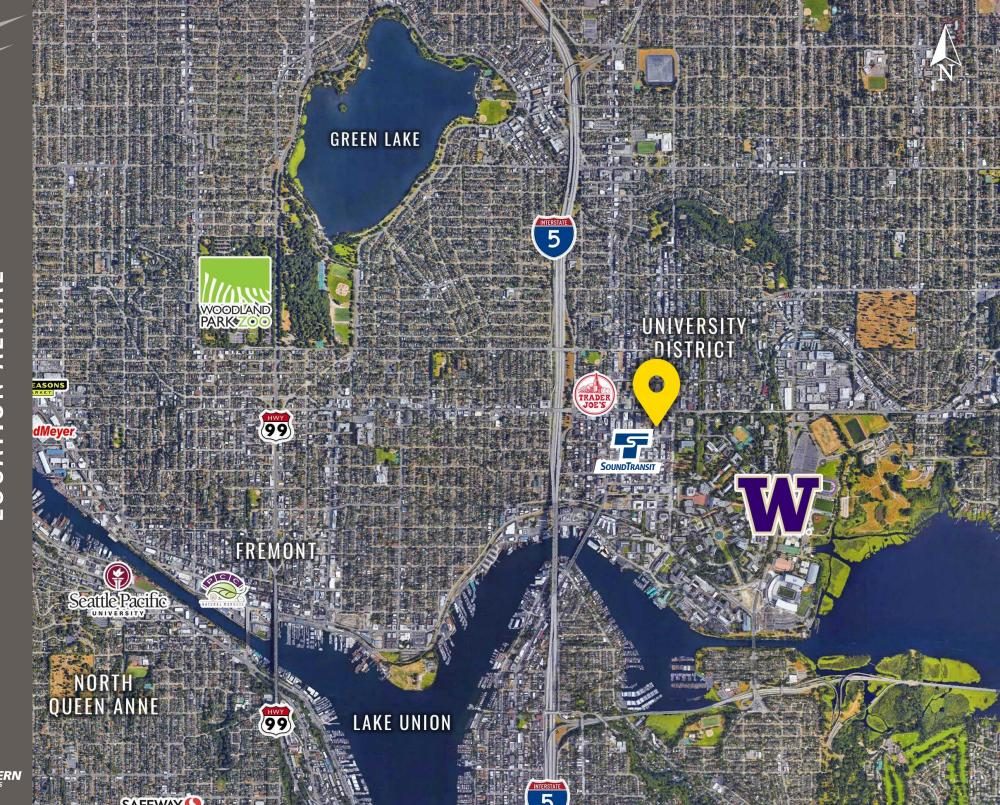
Located 1/2 mile from Interstate 5



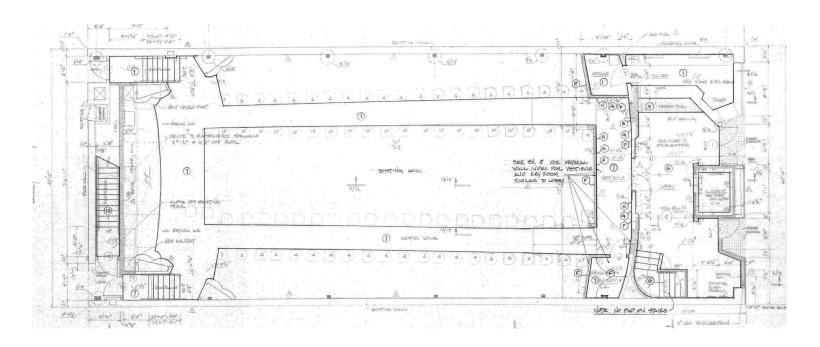
23,400 CPD NE 45th St



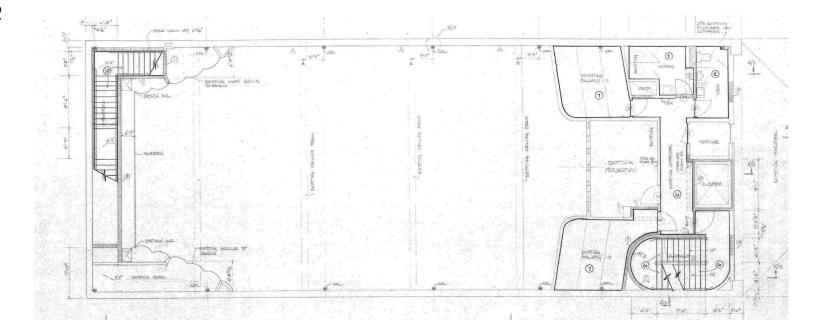
8,500 CPD University Way NE



FLOOR 1



FLOOR 2









SEATTLE, WA is a major city surrounded by water, mountains and evergreen forests, and contains thousands of acres of parkland. Washington State's largest city, it's home to a large tech industry, with Microsoft and Amazon headquartered in its metropolitan area. The futuristic Space Needle, a 1962 World's Fair legacy, is its most iconic landmark.



