



SUMMARY

17415 PACIFIC AVENUE S:

1,433 SF OneMain COMING SOON!

1,728 SF AVAILABLE

1,262 SF AVAILABLE CAN BE COMBINED 3,146 SF

- 7 car drive-thru opportunity
- Near proposed Cross Base Highway
- Excellent signage possibilities
- · Well lit shopping center with ample parking
- Parking Ratio: 5 stalls per 1,000 SF

		\$	
Regis - 2023	Population	Average HH Income	Daytime Population
Mile 1	9,935	\$87,113	4,984
Mile 3	60,989	\$109,252	25,589
Mile 5	129,107	\$103,133	61,972

TENANTS



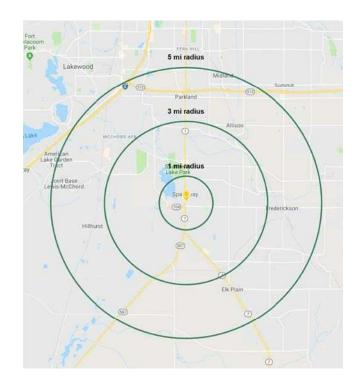




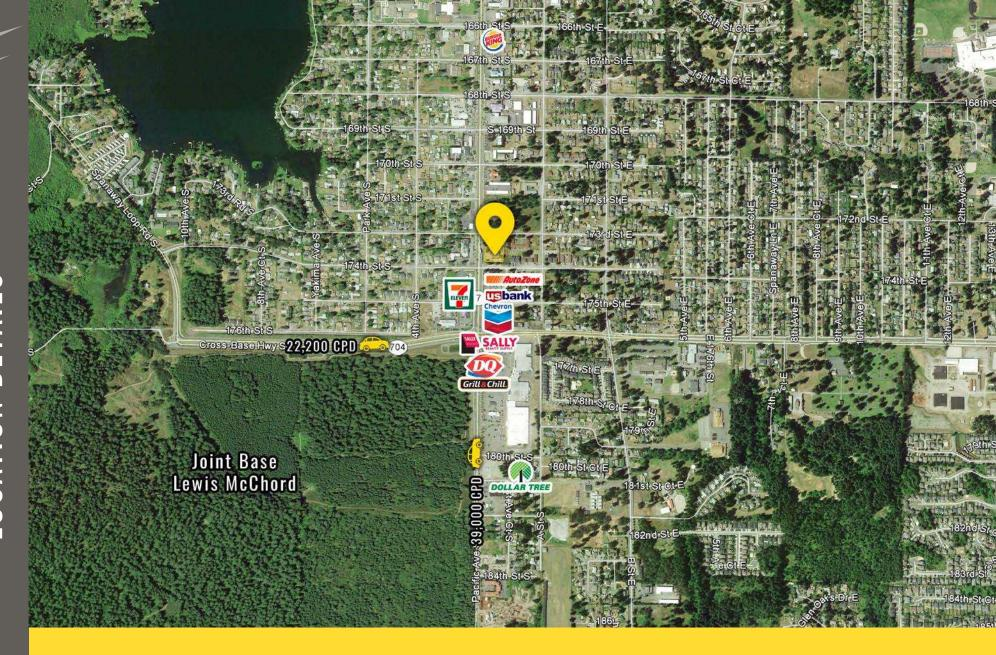














Pacific Avenue



Located moments from JBLM



39,000 CPD Pacific Ave S



22,200 CPD SR-704 / 176th St





Tenant	SF	Rate
AVAILABLE	3,146	\$24 PSF, NNN
Sunny Teriyaki	1,467	Leased
Leased	2,650	Leased
Air Force Recruiters	1,195	Leased
Army Recruiters	3,118	Leased
AVAILABLE	1,728	\$14-16 PSF, NNN
Kingdom Glorious	485	Leased
Subway	1,321	Leased
One Main Financial	1,433	Leased
VIP Nail & Salon	2,020	Leased
Rent-A-Center	3,826	Leased
Aceituno's	1,915	Leased
PAD	-	Big Foot Java - Coming Soon





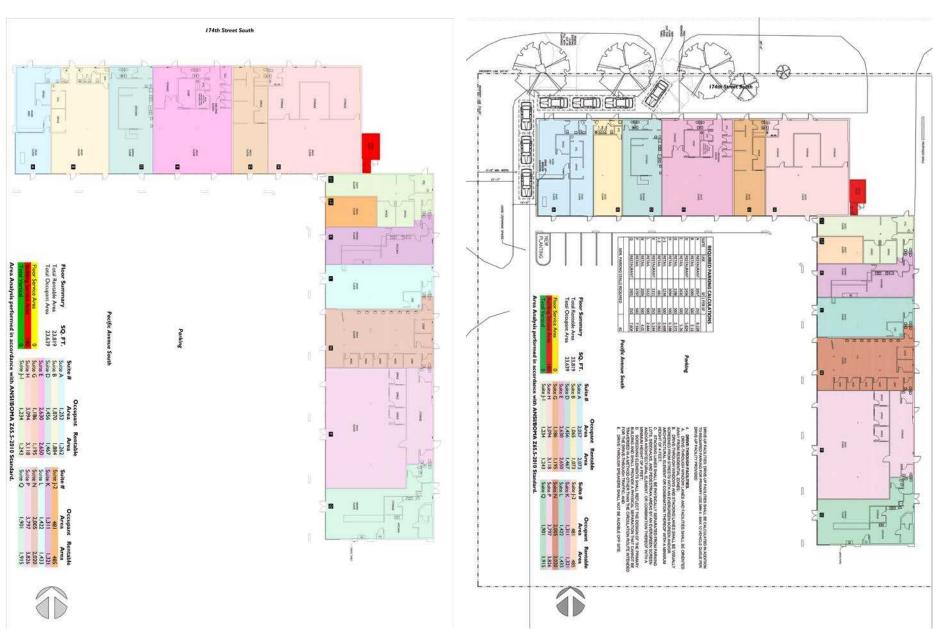
This depiction does not constitute a representation, covenant or warranty by Landlord and size, layout or dimensions may be changed, altered or modified from time to time by Landlord.





CURRENT BUILDING FLOOR PLAN

PROPOSED 7 CAR DRIVE-THRU









SPANAWAY, WA is an unincorporated community located in Pierce County, Washington, fifteen miles south of Tacoma on State Road 7, the main thoroughfare also known as Mountain Highway. The city is adjacent to the east boundary and is home to many families of Joint Base Lewis-McChord, the largest joint base on the West Coast and one of the largest in the U.S.



