







BELLEVUE | SEATTLE



TACOMA

Oakesdale Commerce Center

800-1020 SW 34th St, Renton, WA

- Typical sizes range from 3,000 SF 7,500 SF
- Grade Level loading
- 16' clear height
- Premier business park in Renton
- · Newer construction with abundant parking
- Great location right off SR-167, I-5 & I-405
- Call for rates

Connor Powell, SIOR, CCIM

+1 425 586 5642 • cpowell@nai-psp.com

Jeff Forsberg, CCIM

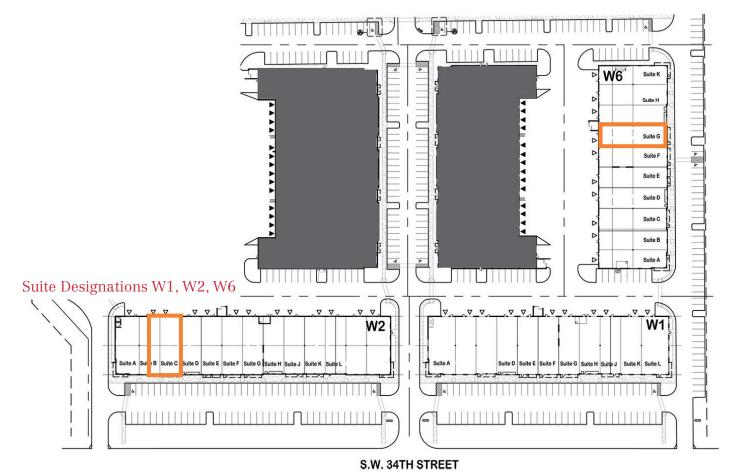
+1 425 586 5610 • jforsberg@nai-psp.com

Bret Matysik

+1 425 586 5617 • bmatysik@nai-psp.com

10900 NE 8th Street, Suite 1500 Bellevue, WA 98004 +1 425 586 5600

nai-psp.com



Incubator Space Available

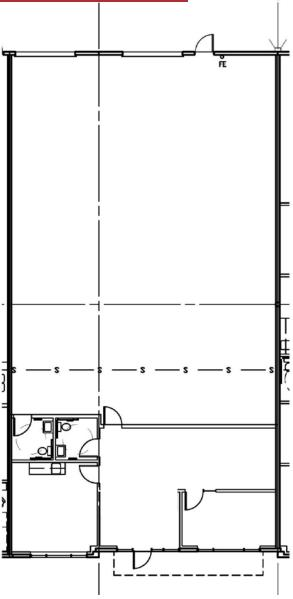
Building, Suite	Size (SF) (Office SF)	Shell Rate Office Rate	Clear Height	Loading	Available	Comments
W2, Suite C	3,816 (1,020)	Call for rates	16'	2 GL	July 1, 2024	Great frontage space
W6, Suite G	3,019 (1,623)	Call for rates	16'	1 GL	Now	Market ready improvements complete; ready for move in.





10900 NE 8th Street, Suite 1500 Bellevue, WA 98004 +1 425 586 5600

Oakesdale Commerce Center



W2, Suite C

Building, Suite	Size (SF) (Office SF)	Shell Rate Office Rate	Clear Height	Loading	Available	Comments
W2, Suite C	3,816 (1,020)	Call for rates	16'	2 GL	July 1, 2024	Great frontage space



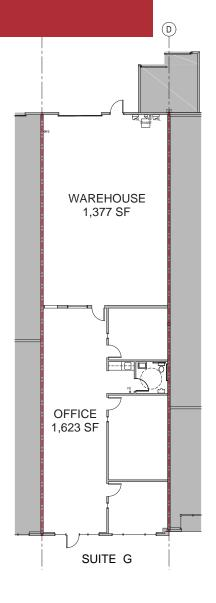


10900 NE 8th Street, Suite 1500 Bellevue, WA 98004 +1 425 586 5600

nai-psp.com



Oakesdale Commerce Center



W6, Suite G

Building, Suite	Size (SF) (Office SF)	Shell Rate Office Rate	Clear Height	Loading	Available	Comments
W6,	3,019	Call for rates	16'	1 GL	Now	Market ready improvements
Suite G	(1,623)					complete; ready for move in.





10900 NE 8th Street, Suite 1500 Bellevue, WA 98004 +1 425 586 5600