Building 2

76,899 SF Available



REDMOND TOWN CENTER



Property Highlights



Incomparable mixed-use urban campus setting



Tech-centric office environment



The best retail, dining, fitness, entertainment, and hospitality in Redmond



Downtown Redmond Light Rail Station connects to the Redmond Town Center



Operating Expenses \$16.66/SF



Highlights



2-minute walk from the Downtown Redmond Light Rail station



Large, flexible floor plates



at the

Fitwel 1-star certification



Proximity to housing, amenities and outdoor recreation including Marymoor Park



Showers and lockers




3 / 1,000 Parking ratio 230 parking stalls total





Building 2

TOTAL	76,899 RSF
FLOOR 4	18,527 RSF
FLOOR 3	19,217 RSF
FLOOR 2	19,356 RSF
FLOOR 1	19,799 RSF









Redmond Town Center **Amenities**



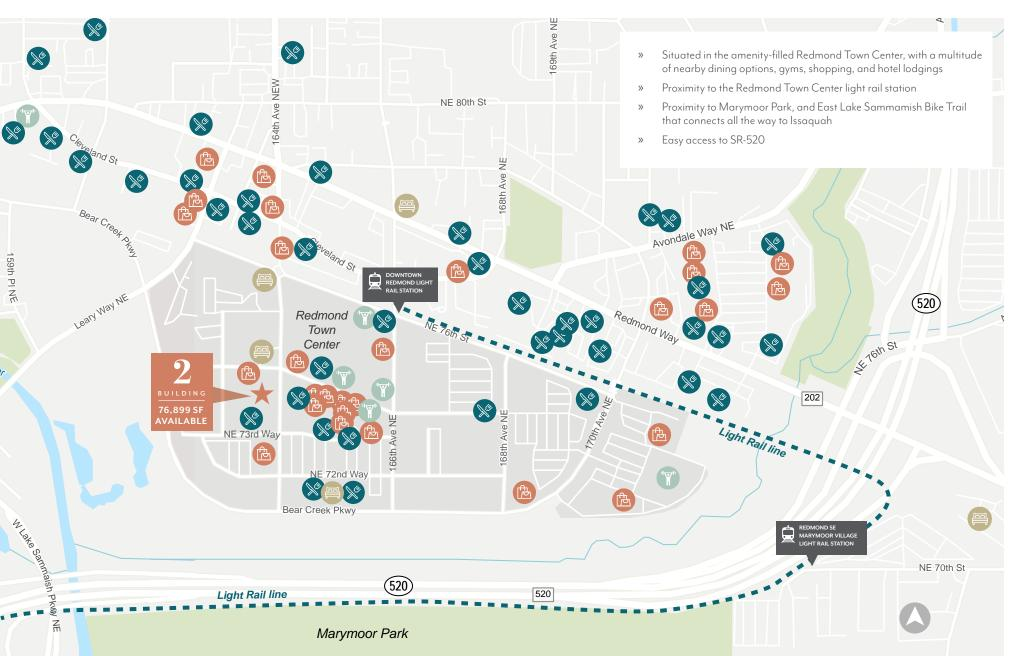








HOTELS


















RIC

REDMOND TOWN CENTER

For more information please contact:

SCOTT DAVIS

EXECUTIVE VICE PRESIDENT +1 425 941 7573 SCOTT.DAVIS@CBRE.COM

SCOTTA ASHCRAFT

SENIOR VICE PRESIDENT +1 206 601 3700 SCOTTA.ASHCRAFT@CBRE.COM

© 2024 CBRE, Inc. All rights reserved. This information has been obtained from sources believed reliable but has not been verified for accuracy or completeness. CBRE, Inc. makes no guarantee, representation or warranty and accepts no responsibility or liability as to the accuracy, completeness, or reliability of the information contained herein. You should conduct a careful, independent investigation of the property and verify all information. Any reliance on this information is solely at your own risk. CBRE and the CBRE logo are service marks of CBRE, Inc. All other marks displayed on this document are the property of their respective owners, and the use of such marks does not imply any affiliation with or endorsement of CBRE. Photos herein are the property of their respective owners. Use of these images without the express written consent of the owner is prohibited. PM_April2024



