212th Business Park G105

8226 South 208th Street, Kent, WA 98032

19,745 SF



212 BUSINESS PARK 7818 S 212 STREET

LINK



Matt Wood, SIOR John Broom (206) 595-6814 / matt.wood@kbcadvisors.com(206) 877 2750 / john.broom@kbcadvisors.com



This is not an offer or acceptance of an offer to lease space. A lease will only be offered or made in a written agreement signed by landlord. No representation or warranty of any kind is made by landlord unless set forth in a written definitive lease executed by the landlord.

C.Son

PROPERTY OVERVIEW

212 Business Park encompasses $\pm 1,037,673$ square feet of multi-tenant industrial space with a "Main and Main" location in the Puget Sound industrial sub-market of the Kent Valley. The Kent Valley is the 4th largest area for manufacturing and distribution in the US and the 2nd largest area on the west coast.

212th Business Park offers frontage spaces with great visibility only 15 miles to Seattle or Bellevue CBD. Suites range from $\pm 10,000$ square feet to $\pm 145,000$ square feet and offer great flexibility for businesses large and small, start-up and mature.



Premier North

Kent Valley

Location

1 grade-level

door per suite



5 Miles to SeaTac Airport



Minimum of 2 Dock-high and



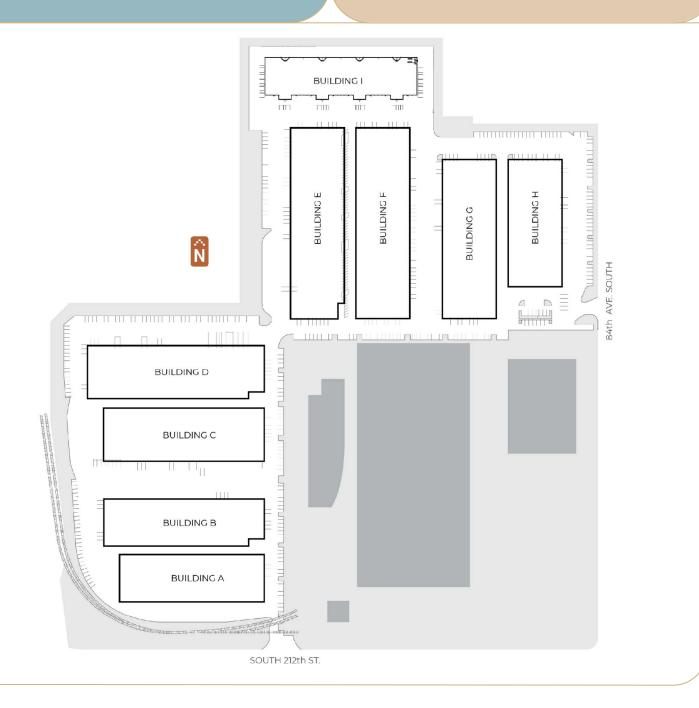
Excellent access to Highway 167, I-5 and I-405

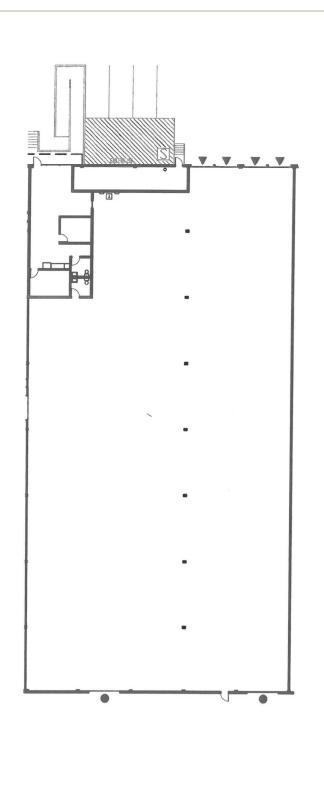


19 miles to Port of Seattle or Port of Tacoma



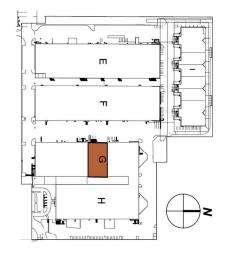
Flexible configurations from 10,000 SF and up





SPACE INFORMATION

Shell SF	19,745
Office SF	1,135
Clear Height	20'
Loading Positions	▲ 4 DH ● 2 GL
Available	January 1, 2025



LEASING INFO & CONTACT

> Matt Wood, SIOR John Broom

(206) 595-6814 / matt.wood@kbcadvisors.com (206) 877 2750 / john.broom@kbcadvisors.com



This is not an offer or acceptance of an offer to lease space. A lease will only be offered or made in a written agreement signed by landlord. No representation or warranty of any kind is made by landlord unless set forth in a written definitive lease executed by the landlord.