



WILLOW HILL SHOPPING CENTER

AVAILABLE:

4,524 SF \$40.00 PSF PLUS NNN (PENDING)

2,675 SF \$28.00 PSF PLUS NNN

- Freestanding pad building
- Located at a signalized corner on Meridian Avenue
- Access off of both Meridian Ave and 132nd St E
- Excellent co-tenant synergy on site
- Abundant parking available



Regis - 2024	Population	Average HH Income	Daytime Population
Mile 1	16,508	\$117,669	8,685
Mile 3	85,951	\$141,201	45,273
Mile 5	191,852	\$140,407	96,487

TENANTS



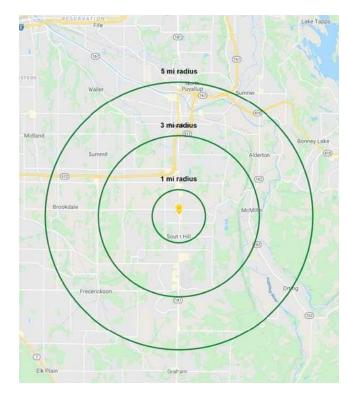




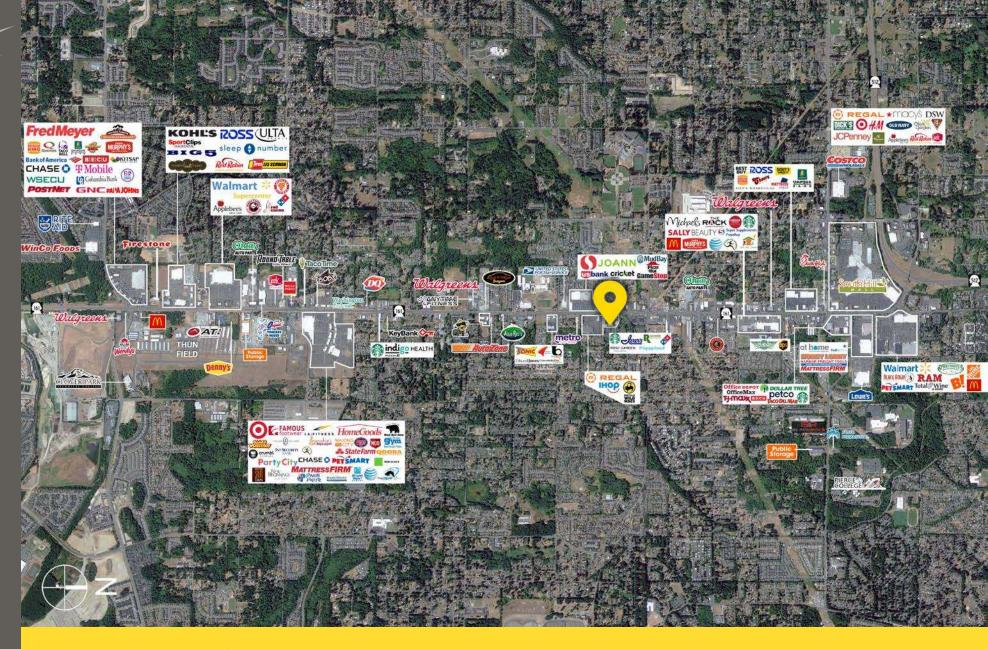














Centrally Located Along Puyallup's Main Retail Corridor

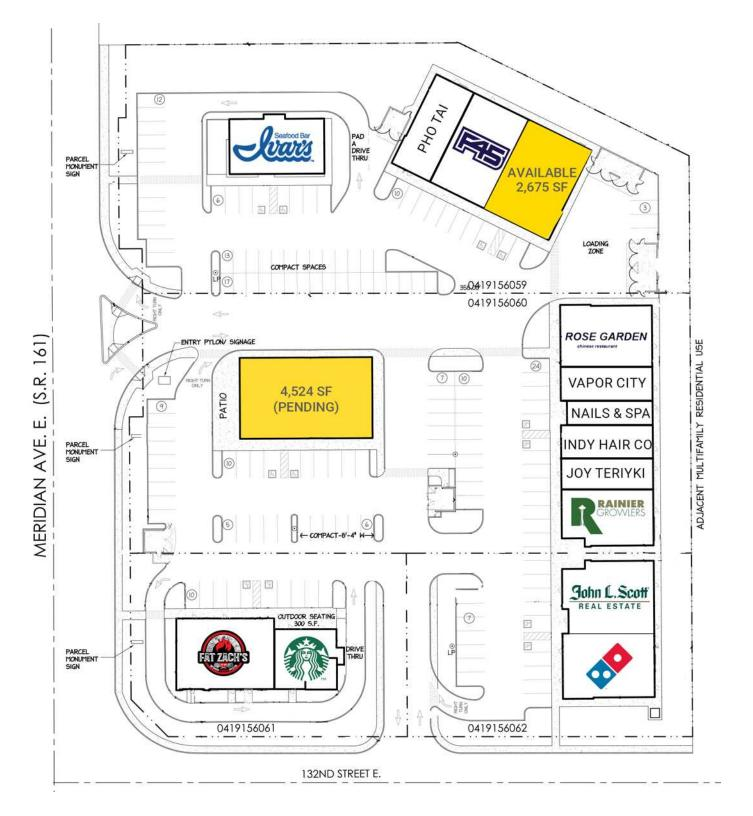


Moments from Freeway Access & Densely Populated Residential Areas



39,512 ADT Meridian Ave E







TACOMA | KIRKLAND | PORTLAND | SEATTLE

RELATIONSHIP FOCUSED. RESULTS DRIVEN.

JAMIE FIRTH



253.284.3649



igamie@firstwesternproperties.com

JUSTIN HOLMES



253.447.2282



justin@firstwesternproperties.com

First Western Properties—Tacoma Inc. | 253.472.0404 6402 Tacoma Mall Blvd, Tacoma, WA 98409 | fwp-inc.com

however, no representations are made to its accuracy. Prospective tenants or buyers should consult their professional advisors

