


A CENTRALLY LOCATED, AMENITY-RICH OFFICE CAMPUS IN A PARK-LIKE SETTING



THREE 4 STORY BUILDINGS 218,650 SF OFFICE CAMPUS









## WORK AND LIFE, RE-BALANCED

Creekside is strategically located in the center of Puget Sound's workforce. Easily accessible by 4 major highways and the Seattle-Tacoma International Airport, tenants can easily conduct business on a regional, national, or international basis. With convenient onsite amenities and ample parking, this serene location is the perfect setting for your workforce to thrive.

## **ON-SITE AMENITIES**



AVANTI SELF-SERVE MARKET



OUTDOOR RELAXATION AREAS



SHOWER FACILITIES



AMPLE PARKING (4/1,000 SF)



PROPERTY MANAGEMENT



CONFERENCE ROOM

## **NEARBY AMENITIES**



CHILD CARE



FITNESS CENTER



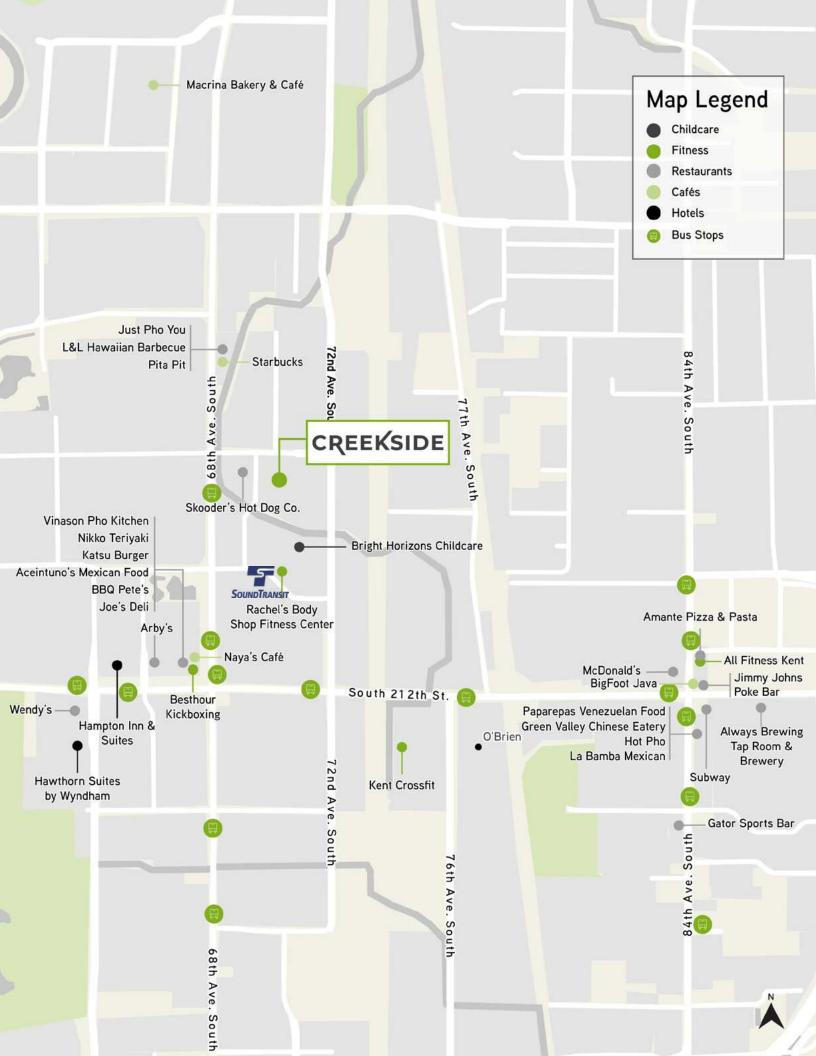
CAFES AND RESTAURANTS

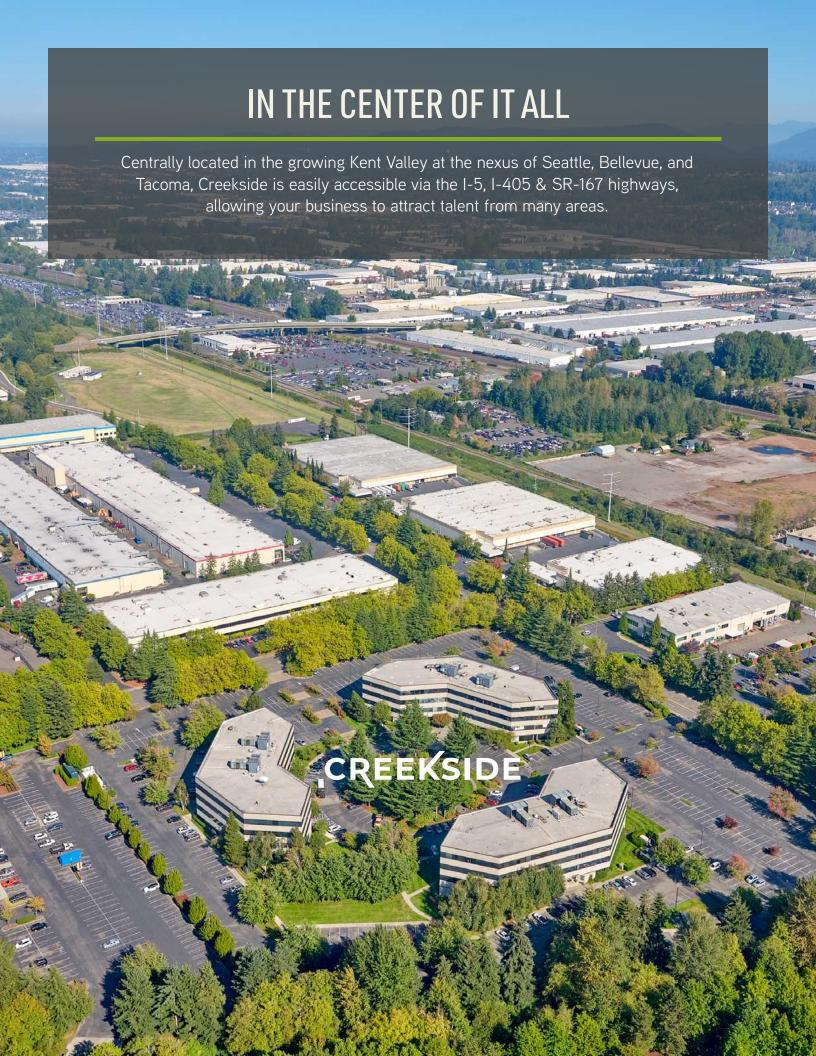


SOUTHCENTER MALL



METRO STOPS





CREEKSIDE
-----------

	SUITE	FLOOR PLAN	TOUR	SIZE	COMMENTS	AVAILABLE
ONE	220	VIEW FLOOR PLAN		4,391 SF	Southwest corner suite with extensive window line. Open work space with large kitchen / break room, work room, three private offices, and two conference rooms	Vacant
	240	VIEW FLOOR PLAN		1,147 SF	Northeast facing suite with open workspace, one private office and a kitchenette.	6/1/2025
	250	VIEW FLOOR PLAN		1,542 SF	Northeast facing suite with six private offices	6/1/2025
	260	VIEW FLOOR PLAN		1,687 SF	Three private offices and open work area	8/1/2025
	270	VIEW FLOOR PLAN		1,125 SF	North facing suite with three private offices	Vacant
	290	VIEW FLOOR PLAN		2,486 SF	Market ready northwest corner suite with open workspace, two private offices and kitchen	Vacant
	260/270/290	VIEW FLOOR PLAN		4,247 SF	Suites 260, 270, and 290 can be combined for a total of 5,310 SF	8/1/2025
	350	VIEW FLOOR PLAN		3,388 - 6,850 SF	Southwest facing suite with an extensive window line and open work space. Can be demised into 3,388 SF and 3,462 SF suites.	5/1/2025
	450	VIEW FLOOR PLAN		2,896 SF	Southwest corner suite, open workspace, four private offices and a kitchenette	Vacant
	470	VIEW FLOOR PLAN		2,020 SF	Open workspace with a conference room and kitchen	11/1/2025
0	SUITE	FLOOR PLAN	TOUR	SIZE	COMMENTS	AVAILABLE
THREE	210	VIEW FLOOR PLAN		5,230 SF	Market ready northeast corner suite with seven private offices, three conference rooms, open workspace	Vacant
	220	VIEW FLOOR PLAN		1,787 SF	Market ready suite with open workspace, one private office, one meeting room, and a kitchenette	Vacant
	250	VIEW FLOOR PLAN		1,485 SF	Market ready suite with two private offices, a conference room, and open work space	Vacant
	300	VIEW FLOOR PLAN		19,506 SF	White box condition, ready for tenant improvements	Vacant
	210/220/ 250/300	VIEW FLOOR PLAN		28,008 SF	Suites 210, 220, and 250 can be combined with Suite 300 for a total of 28,008 SF	Vacant
	SUITE	FLOOR PLAN	TOUR	SIZE	COMMENTS	AVAILABLE
	201	VIEW FLOOR PLAN		5,479 SF	Northeast corner suite with elevator lobby exposure, nine private offices, a kitchen with a break room, and a conference room. Modern glass finishes	Vacant
	300	VIEW FLOOR PLAN		8,800 SF	South facing suite with majority open workspace, two private offices, a conference room and storage	Vacant
	301	VIEW FLOOR PLAN		3,240 SF	East facing with five private offices, kitchen, work area, open space, and three conference rooms	Vacant
	350	VIEW FLOOR PLAN		5,945 SF	Northwestern facing suite with open workspace along window line, reception area, five private offices, and two conference rooms	Vacant
	300/350	VIEW FLOOR PLAN		14,745 SF	Suites 300 and 350 can be combined for a total of 14,745 SF	Vacant
	400	VIEW FLOOR PLAN		19,529 SF	Full floor with a mix of private offices, conference rooms, open workspace, and kitchen	6/1/2025









## CREEKSIDE

20415-20435 72ND AVENUE S, KENT, WA



JAKE BOS +1 425 974 4086 jake.bos@jll.com BAILEY HALLIS +1 425 974 4009 bailey.hallis@jll.com



JLL disclaimer. Although information has been obtained from sources deemed reliable, neither Owner nor JLL makes any guarantees, warranties or representations, express or implied, as to the completeness or accuracy as to the information contained herein. Any projections, opinions, assumptions or estimates used are for example only. There maybe differences between projected and actual results, and those differences may be material. The Property may be withdrawn without notice. Neither Owner nor JLL accepts any liability for any loss or damage suffered by any party resulting from reliance on this information. If the recipient of this information has signed a confidentiality agreement regarding this matter, this information is subject to the terms of that agreement. ©2025. Jones Lang LaSalle Brokerage, Inc. All rights reserved.