

CBRE





PROPERTY HIGHLIGHTS

- SALE PRICE: \$2,950,000
- OFFICE SPACE PLUS WAREHOUSE/MEZZANINE
- YARD SPACE WITH LOADING DOCKS AND ROLL UP DOORS


1525 BOBLETT

- 1.56 ACRES
- 11,250 WAREHOUSE/OFFICE
- 1,875 SF MEZZANINE

1375 BOBLETT

- 1.69 ACRES
- 4,560 SF WAREHOUSE


OFFICE SPACE





- ONE PRIVATE OFFICE
- BATHROOM AND BREAKROOM

WAREHOUSE





- 9 ROLL UP DOORS
 - 8 LOADING DOCKS
 - 1 GRADE LEVEL

YARD

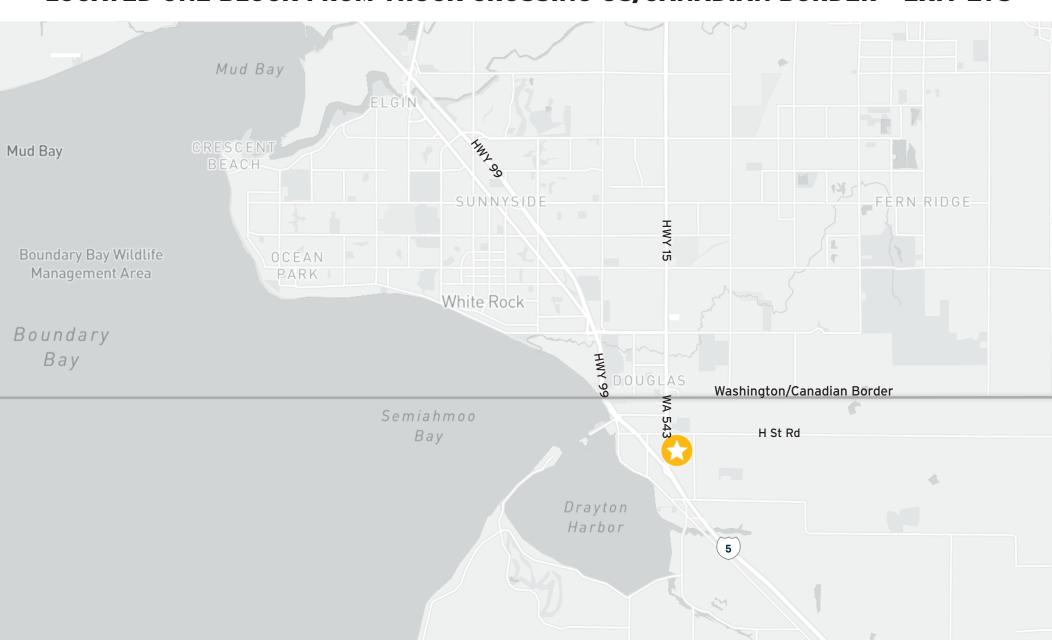




- LARGE FENCED IN AREA WITH YARD
- 1375 BOBLETT WAREHOUSE BUILDING PLUS 1.69 ACRES

MAP

LOCATED ONE BLOCK FROM TRUCK CROSSING US/CANADIAN BORDER - EXIT 275



1375 & 1525 BOBLETT STREET BLAINE, WA

CONTACTS

JOHN GILLILAND

+1 206 442 2745 john.gilliland@cbre.com **BRIAN FINNEGAN**

+1 360 647 2356

brian@westcomproperties.com





©2024 CBRE, Inc. All rights reserved. This information has been obtained from sources believed reliable but has not been verified for accuracy or completeness. CBRE, Inc. makes no guarantee, representation or warranty and accepts no responsibility or liability as to the accuracy, completeness, or reliability of the information contained herein. You should conduct a careful, independent investigation of the property and verify all information. Any reliance on this information is solely at your own risk. CBRE and the CBRE logo are service marks of CBRE, Inc. All other marks displayed on this document are the property of their respective owners, and the use of such marks does not imply any affiliation with or endorsement of CBRE. Photos herein are the property of their respective owners. Use of these images without the express written consent of the owner is prohibit. 2.26.24 PN

