Mixed Use Income Property

2731 Meridian St, Bellingham WA

157 ha

- 22



FOR SALE \$950,000

- CENTRAL BELLINGHAM LOCATION
- LOCATED ON CORNER OF MERIDIAN & W. MARYLAND
- 100% LEASED MULTI-TENANT INVESTMENT
- HIGHLY VISIBLE POLE SIGNAGE

PROPERTY SUMMARY

2731 Meridian St

Excellent corner location off busy Meridian St. Fully leased stand alone building with 1,774 SF retail & 672 SF apartment above. Pole signage on Meridian St for retail space. Both spaces have separate entrances. Parking lot with 7 spaces. Additional space with alley access storage building (man door entry). Commercial zoning offers wide range of uses possible, including Airbnb rentals.



PROPERTY OVERVIEW

Address: 2731 Meridian St, Bellingham, WA 98225

APN: 3802245542190000

Total SF: 2,448

Site Area: 0.11Acres (4,791.60 SF)

Year Built: 1904

Zoning: Commercial Core https://bellingham.municipal.codes /BMC/20.33.030

RENT ROLL

RENT ROLL	MONTHLY RENT	YEARLY TOTAL
Retail	\$2,000.00	\$24,000
Apartment	\$1,800.00	\$21,600
Storage - Proforma	\$180.00	\$2,160
TOTAL		\$47,760
EXPENSES		YEARLY TOTAL
Insurance		\$3,403
Property Taxes		\$3,549.21
NET INCOME		\$40,807.79
CAP RATE		4.2%

PROPERTY OVERVIEW

Address: 2731 Meridian St, Bellingham, WA 98225

APN: 3802245542190000

Total SF: 2,448

Site Area: 0.11Acres (4,791.60 SF)

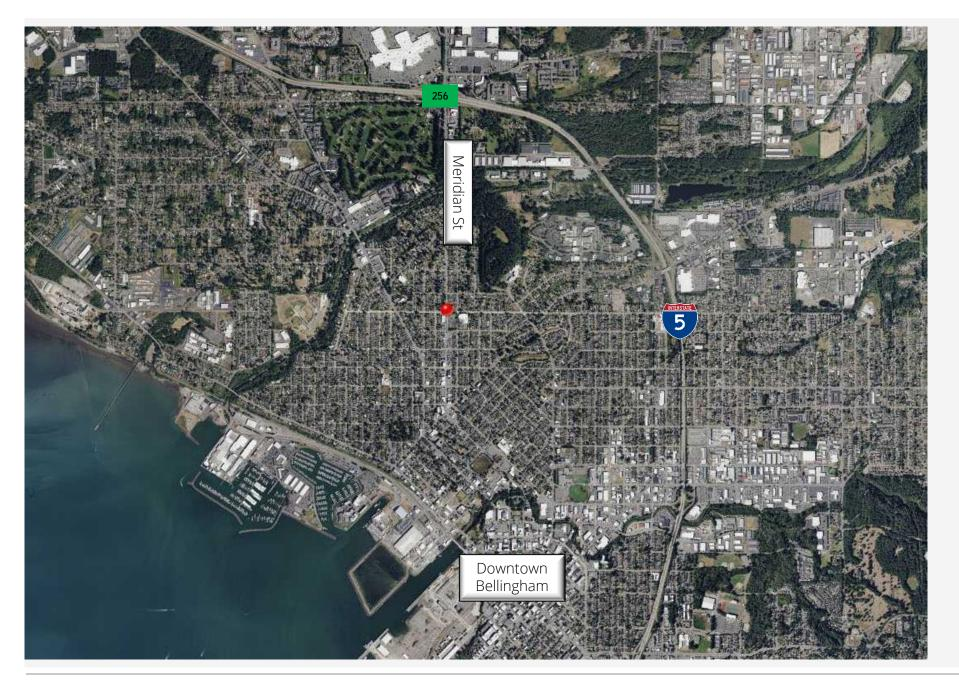
Year Built: 1904

Zoning: Commercial Core https://bellingham.municipal.codes /BMC/20.33.030

GAGEE COMMERCIAL REAL ESTATE


PROPERTY PHOTOS

MAP



Information contained herein has been obtained from sources deemed reliable, but not guaranteed. Buyer to verify.


EXTERIOR PHOTOS




2731 MERIDIAN

Information contained herein has been obtained from sources deemed reliable, but not guaranteed. Buyer to verify.

APARTMENT PHOTOS - UPSTAIRS



2731 MERIDIAN





Information contained herein has been obtained from sources deemed reliable, but not guaranteed. Buyer to verify.

GAGEE COMMERCIAL REAL ESTATE

MARKET OVERVIEW

MARKET OVERVIEW

CITY OF BELLINGHAM

On the shores of Bellingham Bay with Mount Baker as its backdrop, Bellingham is the last major city before the Washington coastline meets the Canadian border. The City of Bellingham, which serves as the county seat of Whatcom County, is at the center of a uniquely picturesque area offering a rich variety of recreational, cultural, educational and economic activities.

QUICK STATS

- Population: 90,620
- Area: 30.1 square miles
- Travel distances
 - Canadian border: 21 miles
 - Vancouver, B.C: 52 miles
 - Seattle: 90 miles
- Miles of bike lanes: 61.1
- Miles of trails: 68.7



HISTORY

In 1903, four towns – Fairhaven, Whatcom, Sehome, and Bellingham – merged to create the Bellingham we know today. Bellingham's historic character is remarkably well-preserved, with a large number of historic buildings downtown, in Fairhaven's Historic District, and in adjacent neighborhoods. Explore historic Bellingham using one of our self-guided tours, or visit Whatcom Museum.

NOTE: All square footage and floor plan references are approximations.

⁽¹⁾ All information contained in this investment offering memorandum was obtained from sources we believe to be reliable. However, we make no guarantee, warranty or representation as to its accuracy.

⁽²⁾ All prospective purchasers together with their real estate, tax and legal advisors should conduct their own independent investigations.

⁽³⁾ Credit: City of Bellingham- About Bellingham - City of Bellingham (cob.org)

MARKET OVERVIEW DEMOGRAPHICS

Whatcom County Top Employers



Summary	Census 2010	2021	2026		
					Y FACTS
Population	79,674	91,079	97,413		
Households	33,931	38,967	41,796	91,079	33.9
Families	16,036	18,077	19,319	Population	Madia
Average Household Size	2.20	2.20	2.20		Median Age
Owner Occupied Housing Units	15,746	19,071	20,688	38,967	\$49,138
Renter Occupied Housing Units	18,185	19,895	21,108	Households	Median Disposable Income
Median Age	31.5	33.9	35.1		

Trends: 2021-2026 Annual Rate	Area	State	National
Population	1.35 %	1.28 %	0.71 %
Households	1.41 %	1.29 %	0.71 %
Families	1.34 %	1.23 %	0.64 %
Owner HHs	1.64 %	1.52 %	0.91 %
Median Household Income	2.38 %	2.52 %	2.41 %

NOTE: All square footage and floor plan references are approximations.

(1) All information contained in this investment offering memorandum was obtained from sources we believe to be reliable. However, we make no guarantee, warranty or representation as to its accuracy.

(2) All prospective purchasers together with their real estate, tax and legal advisors should conduct their own independent investigations.



FOR MORE INFORMATION PLEASE CONTACT:

TRACY CARPENTER GAGE COMMERCIAL REAL ESTATE, LLC. BROKER/OWNER 360.303.2608 TRACY@GAGECRE.COM

GREG MARTINEAU, CCIM GAGE COMMERCIAL REAL ESTATE, LLC. BROKER/OWNER 360.820.4645 GREG@GAGECRE.COM